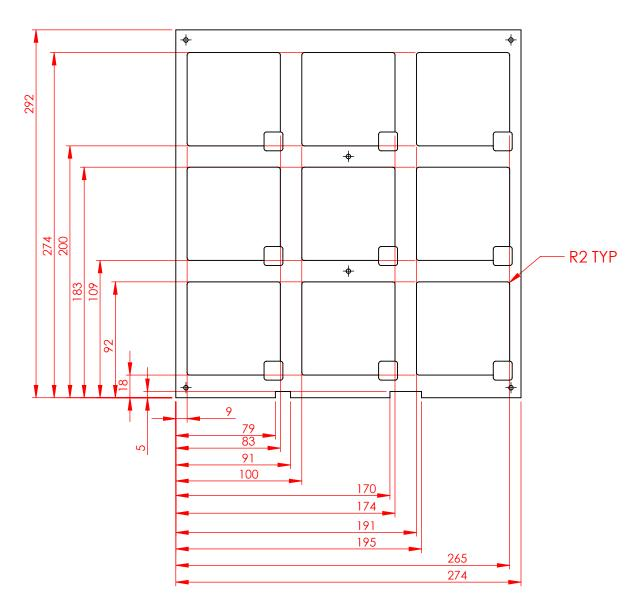

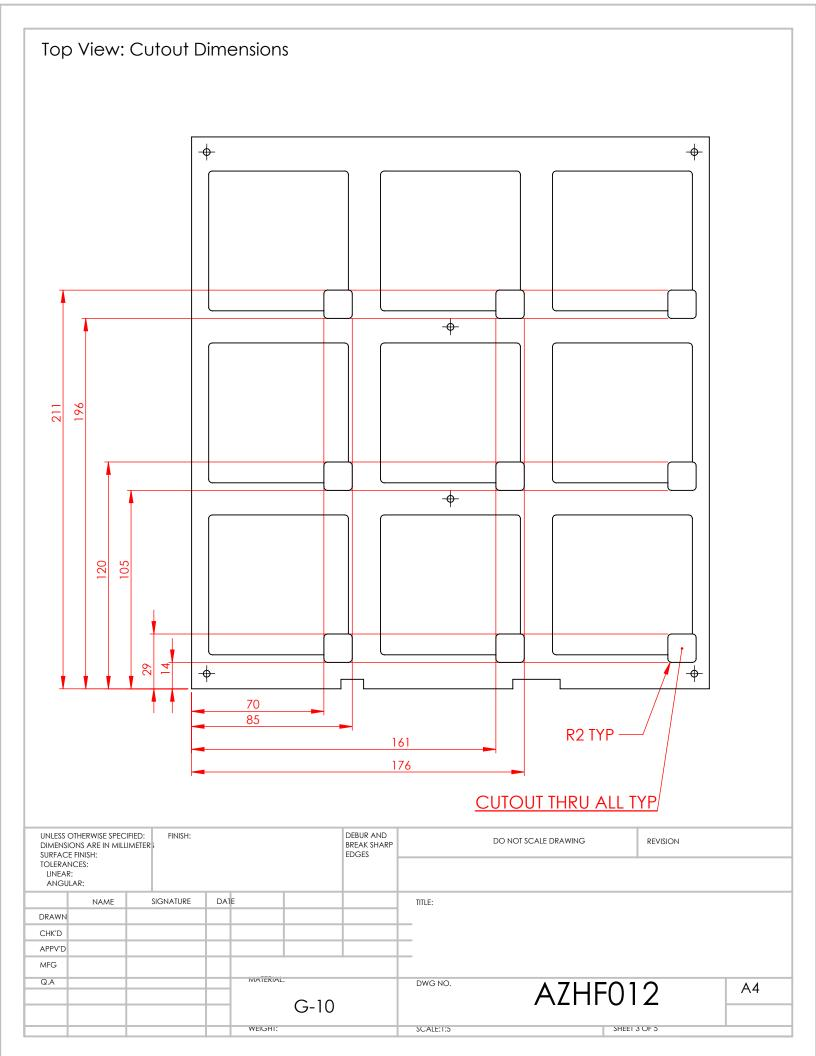
Top View



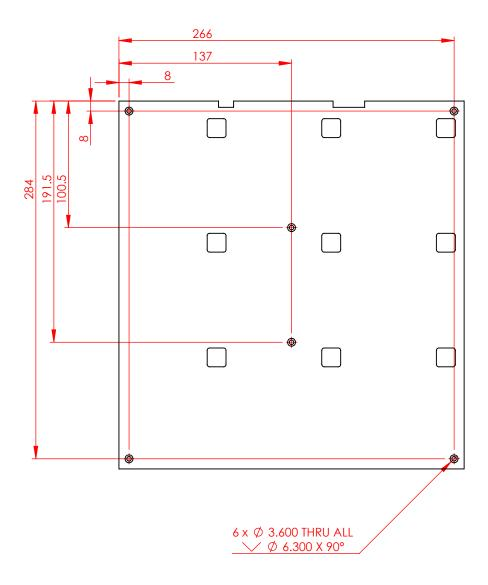
NOTES:
1. ALL DIMENSIONS IN MM
2. QTY: 1

DIMENS SURFAC TOLERA LINEAI	unless otherwise specified: finish: dimensions are in millimeter; surface finish: tolerances: linear: angular:							DO NOT SCALE DRAWING REVISION	
	NAME		SIGNATURE	DATE	E			TITLE:	
DRAWN									
CHK'D								BottomInsulator	
APPV'D									
MFG									
Q.A					MATERIAL			DWG NO. A 71 IFO 1 O	A4
					G	-10		AZHF012	\\\^ 4
					O	10		· · - · · · · · · · · · · · · · · · · ·	
					WEIGHT:			SCALE:1:5 SHEET LOF 5	

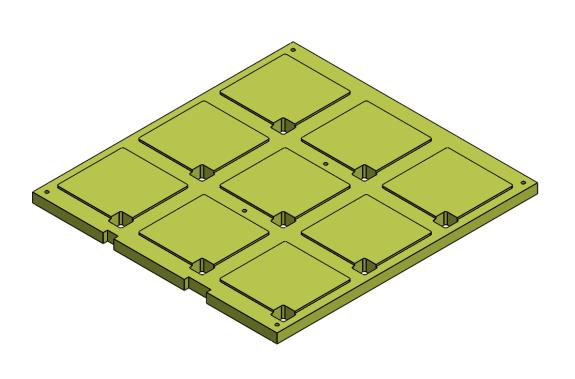




Bottom View: Hole Dimension



	NCES: R:	FINISH:			DEBUR AND BREAK SHARP EDGES		DO NOT SCALE DRAWING	REVISION	
	NAME	SIGNATURE	DAT	E		TITLE:			
DRAWN									
CHK'D									
APPV'D									
MFG									
Q.A				MATERIAL		DWG NO. SCALE:1:5	AZHF01	2	A4
				WEIGHI:				4 UF 5	



UNLESS OTHERWISE SPECIFIED: FINISH: DIMENSIONS ARE IN MILLIMETER; SURFACE FINISH:								DEBUR AND BREAK SHARP EDGES	DO NOT SCALE DRAWING		REVISION	
TOLERAI LINEAI ANGU	₹:											
	NAME		SIGNATURE	DA	1E				TITLE:			
DRAWN												
CHK'D												
APPV'D												
MFG												
Q.A						VIATERIAL			DWG NO.	AZHF012 A		A4
		-			-					AZIII U I		
					٧	WEIGHI:			SCALE:1:5	2HEEL	5 OF 5	